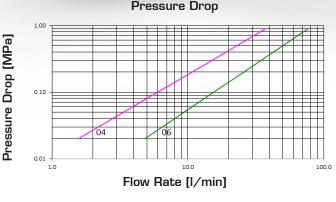
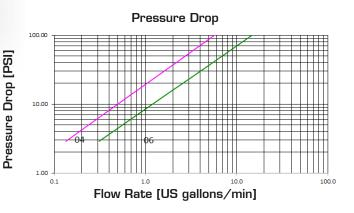




# SCREW TYPE HYDRAULIC CYLINDERS (POPPET)





## **TECHNICAL DATA**

			MPa		FLOWRATE										Ŷ	
SIZE		WORKING PRES- SURE (Dynamic)		RATED FLOW at 0.2 MPa of pressure drop		OIL SPILLAGE Connection/ Disconnection		MINIMUM BURST PRESSURE					CONNECTION/ DISCONNECTION UNDER PRESSURE			
DN	inch	n Dash	Dach	MPa	PSI	l/min	US		cubic	Male		Female		M & F		
DN	Inch		IVIPa	P51		GPM	CC.	inch	MPa	PSI	MPa	PSI	MPa	PSI		
6.3	1/4	04	70	10150	11	2.9	0.4	0.024	350	50750	310	44950	320	46400	RESIDUAL PRESSURE	
10	3⁄8	06	70	10150	26	7	0.6	0.037	280	40600	300	43500	280	40600	RESIDUAL PRESSURE	

The rated flow represents the normal operating condition. The maximum recommended flow rate is equal to 1.5 times the rated flow

### PRODUCT DESCRIPTION

- Screw-type couplings specially designed for very high pressure applications on cylinders and hydraulic rams
- Connection and disconnection is made by screwing the sleeve and can be made with residual pressure in the line
- Connection secured on the thread between the sleeve and the male coupling
- Shut-off by poppet valve provides effective hydraulic sealing
- Interchangeable with other products and widely used in the USA and Europe
- ISO 14540 compliant

### MATERIAL

Female and male coupling in steel. Carbonitrided valve, springs in C98 steel, seals in NBR (other materials available on request) and back-up ring in PTFE

#### WORKING TEMPERATURE

-22°F up to +230°F (-30°C up to +110°C) Specific seals available in case of higher temperatures

#### SAFETY FACTOR

4:1 for dynamic pressures

#### IMPULSE PRESSURES

10,000 cycles at 100% of the rated one (freq. 1Hz)

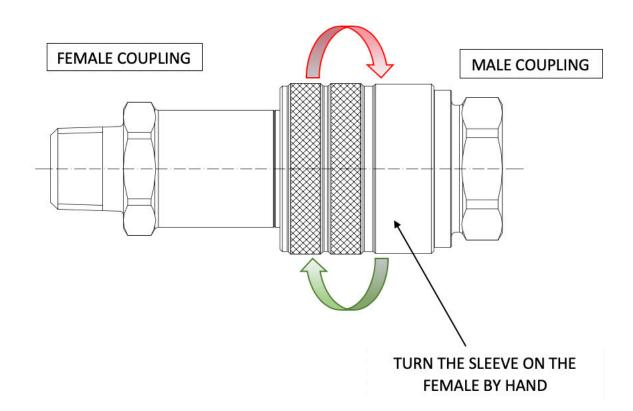
#### TEST SPECIFICATIONS

#### ISO 18869

4



# **ASSEMBLY INSTRUCTIONS**



# Q.SAFE MQS-SC TYPE

A

POPPET VALVES

Е



F

F

NPT TERMINATION ENDS TO ANSI B1.20.3

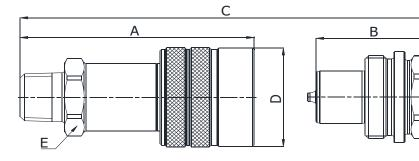
HYDRAULICS

<u>nuli</u>®

SIZE			PART N	THREAD	DIMENSIONS mm						
DN	Inch	Dash	Female coupling Male coupling		INKEAD	Α	В	С	D	Е	F
6.3	1/4"	-04	Q05611280B-04-04	-	1/4" NPTF	62.4	-	A+B-19	ø30	21	-
10	3/8"	-06	Q05611280B-06-04	-	1/4" NPTF	76	-	A+B-25	ø35,6	25	-
10	3/8"	-06	Q05611280B-06-06	-	3/8" NPTF	76	-	A+B-25	ø35,6	25	-

E

Δ



С



# NPT TERMINATION ENDS TO ANSI B1.20.3

SIZE			PART N	THREAD	DIMENSIONS mm						
DN	Inch	Dash	Female coupling	Male coupling	INREAD	Α	В	С	D	Е	F
6.3	1/4"	-04	-	Q05511341B-04-04	1/4" NPTF	-	34	A+B-19	-	-	22
10	3/8"	-06	-	Q05511341B-06-04	1/4" NPTF	-	39	A+B-25	-	-	27
10	3/8"	-06	-	Q05511341B-06-06	3/8" NPTF	-	39	A+B-25	-	-	27